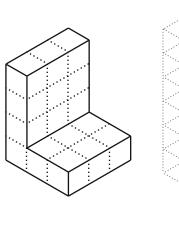
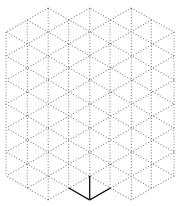
Basic Isometric Drawing IPlease redraw the shapes. Use the dotted lines to assist and guide you.

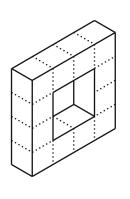
Name:

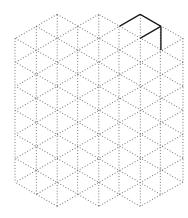
___/3 ___/7

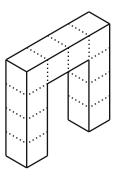
Crisp, clean, well-drawn lines Correct line length & placement Total = ___/10

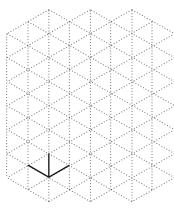


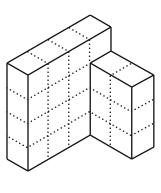


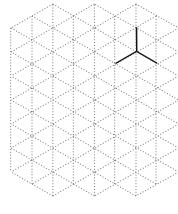


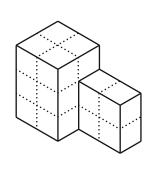


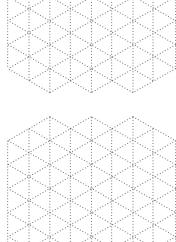


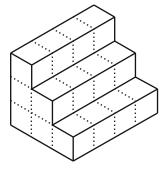


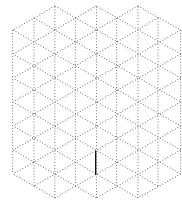


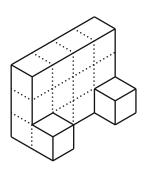





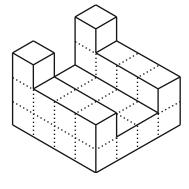


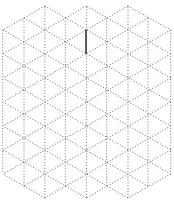








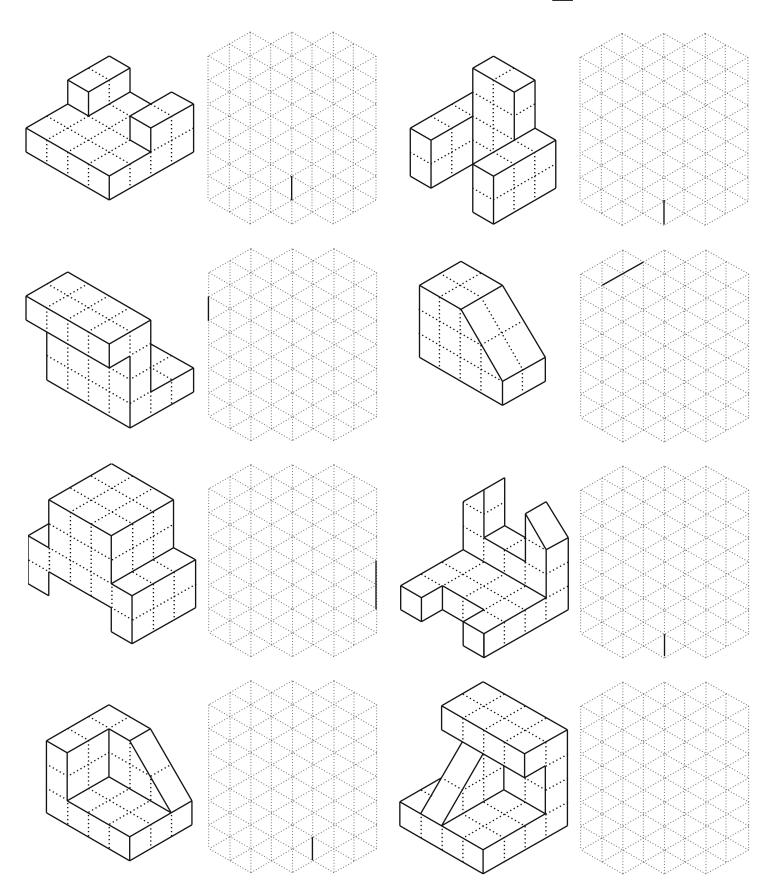




Basic Isometric Drawing IIPlease redraw the shapes. Use the dotted lines to assist and guide you.

Name:

Crisp, clean, well-drawn lines Correct line length & placement Total = ___/10



Basic Isometric Drawing I and IIPlease redraw the shapes. Use the dotted lines to assist and guide you.

Name:

___/3 ___/7

Crisp, clean, well-drawn lines Correct line length & placement

Total = ___/10

